
Self-managed super funds

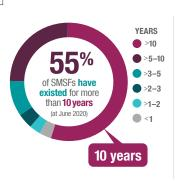
Annual statistics overview 2018-19



SMSF OVERVIEW







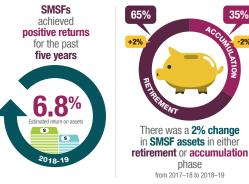
Services used to meet SMSF tax and regulatory obligations in 2018–2019



ASSETS

The top five assets held by SMSFs as at 30 June 2019 Listed shares 29% Cash and term deposits 21% Unlisted trusts 11% Non-residential real property 9% of total SMSF assets Limited recourse \$ borrowing arrangements **6%**

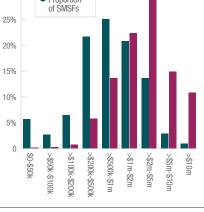






phase from 2017-18 to 2018-19

Proportion of SMSFs by asset range at June 2019 Proportion of SMSF assets 30% Proportion 25% 20% 15%

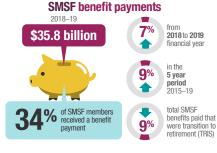


INS & OUTS

At 30 June 2019, 10% of members had an SMSF closing account balance









LET'S TALK ABOUT SMSFS AND THEIR MEMBERS

at June 2020 63% **37**%

Corporate vs **individual** trustees





