# Self-managed super funds

Annual statistics overview 2017-18

#### SMSF OVERVIEW

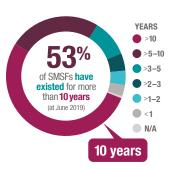
#### **Establishments** and wind-ups In the five years to 28.000 13,000 30 June 2019, the number of SMSFs grew by 15% and SMSF assets grew by 41% 2015 **TO 2019** SMSFs **600,000** Assets **\$747.6b** SMSF establishments declined by 41% from 34,000 to 20,000 in the five years to 30 June 2019



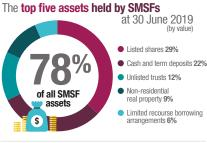


Tax agents 14,100

5.300



**ASSETS** 

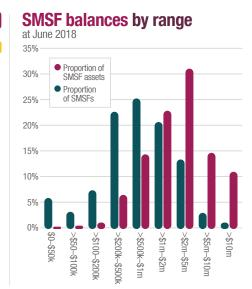









phases

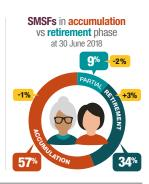


**INS & OUTS** 

## At 30 June 2018. 9% of members had an SMSF closing account balance over \$1.6 million An increase of 1% from 2017







### LET'S TALK ABOUT SMSFS AND THEIR MEMBERS



